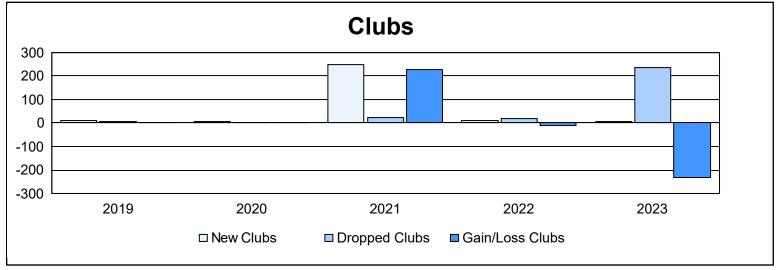
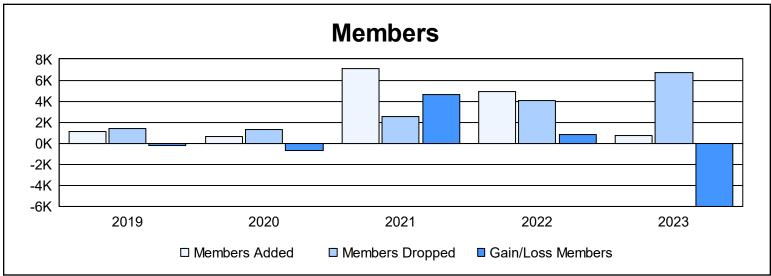
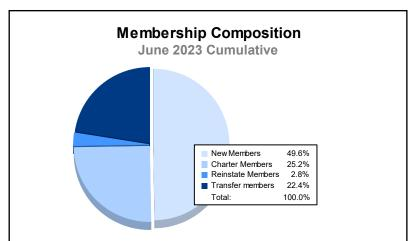
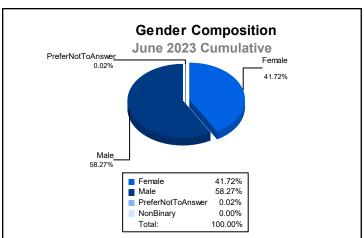
District 3234D2 As of June 2023 Cumulative

Year	New Clubs	Dropped Clubs	Gain/ Loss Clubs	New Members	Charter Members	Reinstate Members	Transfer Members	Total Member Added	Total Members Dropped	Gain/ Loss Members
2018-2019	9	7	2	687	330	79	32	1,128	1,365	-237
2019-2020	6	4	2	316	185	131	20	652	1,335	-683
2020-2021	248	23	225	1,557	5,381	148	25	7,111	2,495	4,616
2021-2022	10	21	-11	3,167	1,440	218	38	4,863	4,057	806
2022-2023	5	236	-231	370	188	21	167	746	6,731	-5,985
Average	56	58	-3	1,219	1,505	119	56	2,900	3,197	-297









MBR0065 Page 2 of 2 10/6/2023 2:52:58PM